

NANOTUNE

Tuneable White Light Line Voltage Small Profile Linear LED Fixture

Customer:	Date:	
Project:	,	

Wattage	6W per linear ft.
Input Voltage	90-120V
Control	2-Channel DMX (NanoRouter), 2-Channel 0-10V
Power Cable	UL Standard 10 ft.
Length	12-72", in 6" increment
Total Width	1.03"
Total Height	0.82" (not including clip)
Color Options	2000K, 2400K, 2700K, 3000K, 3500K, 4000K, 5000K
Mounting	Fixed, Hinge
Available Optics	15°×40°, 120°
Rating	IP50
NA	High Temperature ABS Plastic
Material	3 1 1 1 1 1 1 1 1 1 1 1 1 1 1 1 1 1 1 1
Custom	Contact Factory
Custom	Contact Factory Patented CleanDim® Technology ensures even dimming from
Custom Dimming	Contact Factory Patented CleanDim® Technology ensures even dimming from 0-100%.
Custom Dimming CRI	Contact Factory Patented CleanDim® Technology ensures even dimming from 0-100%. 90+ CRI
Custom Dimming CRI Finish	Contact Factory Patented CleanDim® Technology ensures even dimming from 0-100%. 90+ CRI White or Black

 $[\]ensuremath{^{**}}$ Military spec available under special request-lead times may be impacted.











PRODUCT SPECIFICATIONS:

	WATTAGE	LOW	COLOR OPTION	NS HIGH		VOLTAGE	FINISH	MOUNTING	LENS	BAFFLE (Not Available with 10° Optics)
Nanotune	6W					90V-120V				
		2000K 2400K 2700K 3000K 3500K 4000K 5000K	2000K 2400K 2700K 3000K 3500K 4000K 5000K	2000K 2400K 2700K 3000K 3500K 4000K 5000K	15°x40° 120°		W White B Black	F Fixed H Hinge	C Clear CLD Clear Light Diffused (Not Available with Optics) HD Heavy Diffused (Not Available with Optics)	SQ Square ASYM Asymmetric

ACCESSORY KNIFE EDGE COVE

T Track Mount (Only available with Fixed Mounting)

Y YES N NO



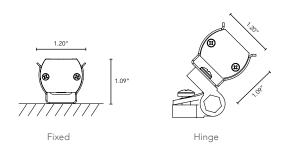
DIMENSIONS:

Note: Allow 1/4" for each end cap and 1.25" for power feed cable



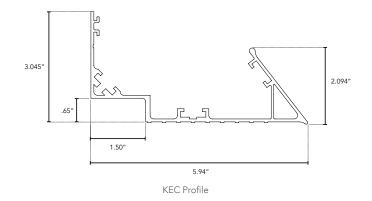
MOUNTING INFORMATION:

For vertical installation and installations above 4' please contact the factory for specific mounting instructions.



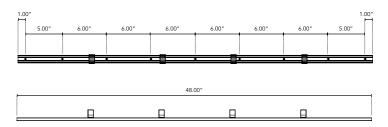
KNIFE EDGE COVE:

See Knife Edge Cove specification sheet for additional information.



ACCESSORY:

Track Mount Clip System is only available with Fixed Mounting.



Plan View



Elevation View